blitzen

Quilt is 59½"× 59½"

FABRIC REQUIREMENTS

Half Square Triangles: 2 Charm™ Packs

Background: 13/8 yards Inner Border: 1/2 yard Final Border: 13/4 yards

(cut down length of fabric)

Binding: 5/8 yard

CUTTING

Background:

(9) 5" × WOF strip subcut (72) $5" \times 5"$ squares

Inner Border:

(6) 2" × WOF strips sew strips together, then cut (2) $2'' \times 51\frac{1}{2}''$ strips

(2) $2'' \times 48\frac{1}{2}''$ strips

(cut down length of fabric) (2) $4\frac{1}{2}$ " × 59½ strips

(7) 2½" × WOF strips



(2) $4\frac{1}{2}$ " × $51\frac{1}{2}$ strips

Binding:





Quilt is 59½" × 59½"













Quilter Basics _

Read instructions before beginning a project. All instructions include a ¼" seam allowance. WOF = Width of Fabric

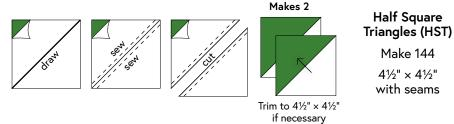
Quilt is 59½"× 59½"



QUILT **C**ONSTRUCTION

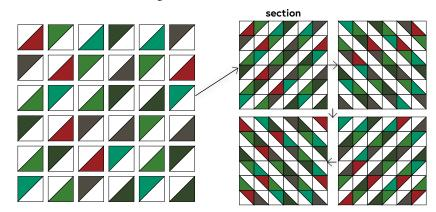
Half Square Triangles:

- (A) Layer (1) 5" × 5" Charm™ and (1) 5" × 5" Background square right sides together. Draw a diagonal line on the wrong side of the Background square. Sew ¼" on each side of the diagonal line.
- (B) Cut on the line. Press open toward the dark triangle to make 2 half square triangles . If necessary, trim the blocks to measure $4\frac{1}{2}$ " × $4\frac{1}{2}$ ".
- (C) Repeat with remaining Charm[™] squares to make a total of 144 Half Square Triangles.



Now you need a child and pet free zone! It is time to layout the HSTs on the floor to form the design. Sew 6 HSTs together for each row.

Press rows in alternating directions. Combine 6 rows to make one section, then sew the sections together. *Note how the sections are rotated.*



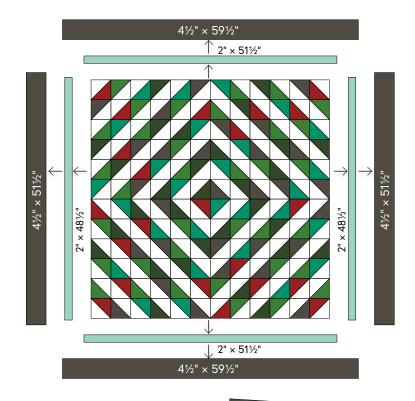
Always press away from the quilt top.

Add the (2) 2" × 48½" Inner Borders to the sides of the quilt top.

Add the (2) 2" × 51½" Inner Borders to the top and bottom.

Add the (2) 8½" × 51½" Final Borders to the sides of the quilt top.


Add the (2) 8½" × 59½" Final Borders to the top and bottom.



Sew the (7) 2½" × WOF Binding strips together.

Layer, quilt, and bind. ENJOY!

moda



Quilt is 59½"× 59½"